




Ceto captures the variation and rippling of the surface of the ocean. Each piece reflects a unique pattern, emitting a delicate luminosity, highlighting the presence of the sea.

The Ceto collection defines a new universal language for decorative lighting. The various configurations of the Ceto light all share a delicate balance between the organic glass elements and the machined aluminium components. Each light source appears to be simply pressed onto the supporting tube with no visible connections. This ingenious connection method takes on an organic form and gives the product an overarching lightness.

This sculptural luminaire spans chandeliers, floor lamps, wall lighting, and pendant varieties, cumulating in the most extensive collection the Melbourne based studio has produced to date.












LEFT / CF3 BLACK/FROSTED BLACK RIGHT / CF2 CHAMPAGNE/WHITE BOTTOM / CF1 CHAMPAGNE/CLEAR





CETO FLOOR LAMP

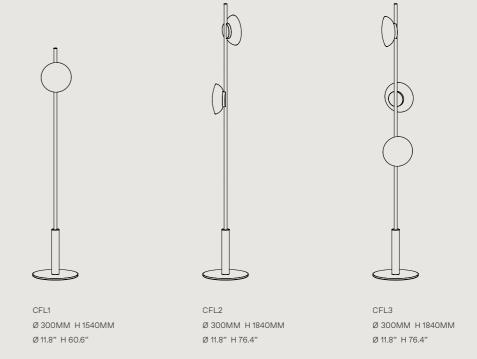






IMAGE /

TOP LEFT / RIGHT - CW1 BLACK/FROSTED BLACK, CHAMPAGNE/WHITE, BLACK/BLACK, CHAMPAGNE/CLEAR GLASS MIDDLE LEFT / RIGHT - CWL1 BLACK/FROSTED BLACK, CHAMPAGNE/WHITE, BLACK/BLACK, CHAMPAGNE/CLEAR GLASS BOTTOM LEFT / RIGHT - CWL2 BLACK/FROSTED BLACK, CHAMPAGNE/WHITE, BLACK/BLACK, CHAMPAGNE/CLEAR GLASS



CETO WALL LIGHT



CW1 Ø 200MM D 87MM Ø 7.9" D 3.4"



CWL1 W 200MM H 400MM D 107MM W 7.9" H 15.8" D 4.2"



CWL2 W 200MM H 650MM D 107MM W 7.9" H 25.6" D 4.2"



IMAGE /

TOP LEFT / RIGHT - CP1 CHAMPAGNE/WHITE, BLACK/BLACK
BOTTOM LEFT / RIGHT - CP1 CHAMPAGNE/CLEAR GLASS, BLACK/FROSTED BLACK





CETO PENDANT



CP1 Ø 200MM H 105MM

Ø 7.9" H 4.1"



CP3 Ø 410MM H 115MM Ø16.1" H 4.5"




Ø 588MM H 130MM Ø23.2" H 5.1"

18

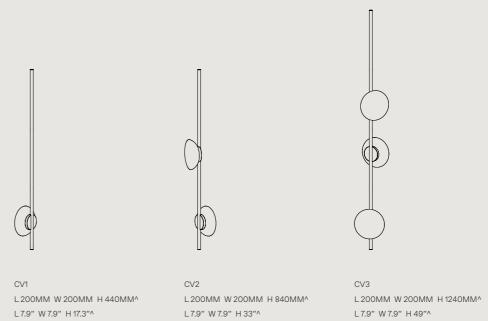


IMAGE /
CV3 CHAMPAGNE/WHITE DETAIL





CETO VERTICAL CHANDELIER



L 200MM W 200MM H XXXMM^

L 7.9" W 7.9" H XXX"^

22 23

^{*} CUSTOM CONFIGURATIONS AVAILABLE UPON REQUEST

[^] HANG HEIGHT NEEDS TO BE CONFIRMED PRIOR TO PRODUCTION H INDICATES MINIMUM DROP HEIGHT (CEILING TO BOTTOM OF TUBE)




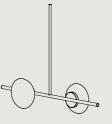


IMAGE /

TOP / CH12S BLACK/BLACK BOTTOM LEFT / RIGHT - CHC CHAMPAGNE/WHITE, CH14L BLACK/FROSTED BLACK



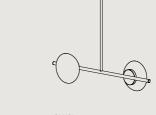
CETO HORIZONTAL CHANDELIER - SINGLE



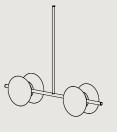
L 866MM W 174MM H 200MM^ L35" W 6.9" H 7.9"^



L866MM W174MM H200MM^



L866MM W174MM H200MM^ L35" W 6.9" H 7.9"^



L 866MM W 174MM H 200MM^ L35" W 6.9" H 7.9"^

27



L866MM WXXXMM HXXXMM^ L35" WXXX" HXXX"^

H INDICATES MINIMUM HANG HEIGHT (CEILING TO BOTTOW OF GLASS)

^{*} CUSTOM CONFIGURATIONS AVAILABLE UPON REQUEST

[^] HANG HEIGHT NEEDS TO BE CONFIRMED PRIOR TO PRODUCTION

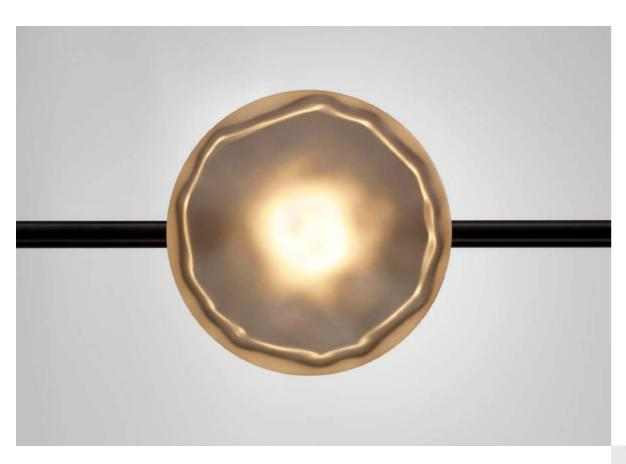


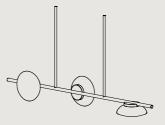
IMAGE /
CH24S BLACK/FROSTED BLACK DETAIL



IMAGE /



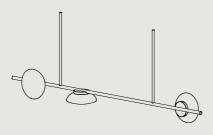
CETO HORIZONTAL CHANDELIER - DOUBLE



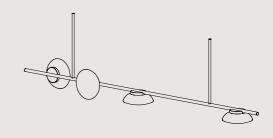
CHC23S* L1306MM W 200MM H 200MM^ L51.4" W 7.9" H 7.9"^

CEILING CANOPY SPACING L 440MM / 17.32"





CHC24L"
L1706MM W 200MM H 200MM^
L 67.2" W 7.9" H 7.9"^
CEILING CANOPY SPACING L 840MM / 33.07"



CHC24L*
L 2106MM W 200MM H 200MM^
L 83" W 7.9" H 7.9"^
CEILING CANOPY SPACING L 1240MM / 48.82"

H INDICATES MINIMUM HANG HEIGHT (CEILING TO BOTTOW OF GLASS)

^{*} CUSTOM CONFIGURATIONS AVAILABLE UPON REQUEST

[^] HANG HEIGHT NEEDS TO BE CONFIRMED PRIOR TO PRODUCTION



TECHNICAL CETO COLLECTION

AVAILABLE FINISHES

GLASS



BLACK









BODY



FLOOR LAMP BASE



ELECTRICAL

LAMPING

230V - 4W AC LED MODULE, 380 LUMEN PER LIGHT SOURCE. 3000K WARM WHITE, DIMMABLE.

120V - 4W AC LED MODULE, 380 LUMEN PER LIGHT SOURCE. 3000K WARM WHITE, DIMMABLE.

ALL US AND CANADIAN ORDERS COME SUPPLIED WITH 120V COMPONENTRY CERTIFIED FOR USE IN THESE REGIONS.

LIFESPAN

4W LED LIFESPAN = 50,000 HOURS.

CONTROL

DIMMING RANGE 5 - 100%, WE RECOMMEND SOURCING A DIMMING SWITCH WITH MINIMUM BRIGHTNESS ADJUSTABILITY. THE CETO COLLECTION IS NOT DIMMABLE IN SMART LIGHTING SYSTEMS SUCH AS DALI, HOWEVER CAN HAVE ON/OFF FUNCTIONALITY WITH A DALI SWITCH.

THE CETO FLOOR LIGHT COMES SUPPLIED WITH A FLOOR DIMMER SWITCH.

IP RATING

IP20 - FOR INDOOR USE ONLY.

CERTIFICATION

AS/NZS - 60598.2.1 (FIXED LIGHTING) & 60598.2.4 (FLOOR LAMP) EN - 60598.2.1 (FIXED LIGHTING) & 60598.2.4 (FLOOR LAMP) UL TESTING AVAILABLE UPON REQUEST

MATERIALS

GLASS

Each piece of glass has been hand-blown by local artisans. As a result of this process each shade has its own character and subtle variation.

BODY

The aluminium body has been machined by quality driven local manufacturers and then hand linished by our in-house workshop technicians.

CABLE

All exposed electrical cable is double insulated and covered by a durable black or white cloth cover.

FLOOR LIGHT BASE

The weighted base is finished with a black powder coat and has a durable felt covered underside to prevent any damage to itself or the floor it rests on.





PHOTOGRAPHY BY HAYDN CATTACH: HAYDNCATTACH.COM

COLOUR AND SWATCHES SHOWN IN THIS DOCUMENT ARE FOR REFERENCE ONLY AND MAY DIFFER IN ACTUALITY.

COPYRIGHT ©2020 ROSS GARDAM PTY LTD. ALL CONCEPTS, PHOTOGRAPHY AND IDEAS CONTAINED WITHIN THIS DOCUMENT ARE PRIVATE AND CONFIDENTIAL. THEY MUST NOT BE REPRODUCED IN ANY WAY OR FORM AND REMAIN THE INTELLECTUAL PROPERTY OF ROSS GARDAM. ALL PRODUCTS ARE REGISTERED DESIGNS WITH IP AUSTRALIA.